

# Outfit your whole office while saving © and S



## **Gateway Office Furniture**

We have taken a great deal of time and energy to create a line of office furniture that we can be proud of. Are you looking for 50 matching desks? Sometimes it is difficult to find the perfect match or needed quantities with used furniture. Our line allows us to meet all your needs with impressive pricing, lead times and a great warranty. Whether it be a benching system, reception furniture, laminate offices or office seating you are looking for, we will work with you to create a space that is functional and feels good!















GATEWAY office furniture

# Table of Contents













| 4-11 Skyline - Executive Case Goods |
|-------------------------------------|
|-------------------------------------|

| 12-15 LCS - Laminate Case Good | 12-15 | LCS - | Laminate | Case | Good |
|--------------------------------|-------|-------|----------|------|------|
|--------------------------------|-------|-------|----------|------|------|

16-23 Stretch - Benching System

24–25 Flip Top Training Tables

26-31 Height Adjustable Desks

32-51 Seating

32-45 Task Seating

44-45 Conference Room Seating

46-47 Side Seating

48-49 Reception Seating

50-51 Cafe Seating

52–55 Monitor Arms

56-57 Glass Stackers

58-59 Universal Accessories

60-61 Finishes

# SKYLINE Executive Casegoods Series





Skyline is Gateway's exclusive line of modern office furniture. This series is the perfect pairing of elegance and functionality. It is sleek and stylish and high quality for any corner office or boardroom.





### IT'S ALL IN THE DETAILS

Below are dimensions of all the various conference tables.

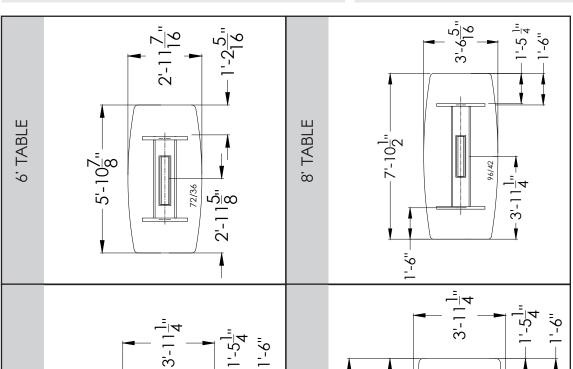
Start with a 10', and add extensions, 14', 18... you get the idea.

Start with a 12', and add extension, 16', 20'. Its so easy!

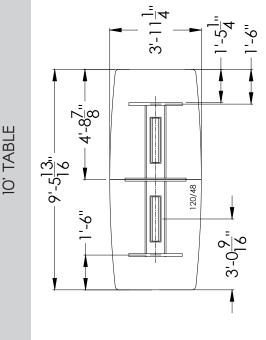
# SKYLINE Executive Casegoods Series

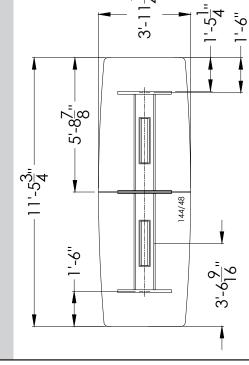
All Skyline tables include Grommet cut outs for your power, data, and charging needs.

The opening is large enough to accommodate any custom equipment that you may need.



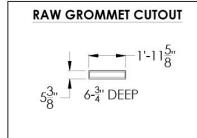


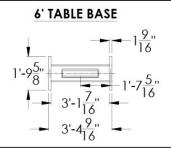




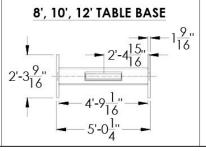


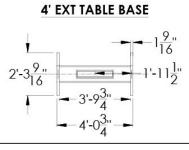






12' TABLE





# **Standard Options**

48X24 SHELL

5CLDS4824GY 47½W x 23¼D x 29½H





5CLDS6030GY 59W x 291/2D x 291/2H 117 lbs List: \$615

66X3O SHELL



5CLDS663OGY 66<sup>1</sup>/<sub>8</sub>W x 29½D x 29½H 122 lbs List: \$628

72X30 SHELL



5CLDS7230GY 7034W x 291/2D x 291/2H 144 lbs List: \$753

72X36 SHELL



5CLDS7236GY 70¾W x 35½D x 29½H 150 lbs List: \$789

72X36 BOW



5CLBDS7236GY 70¾W x 29¾-35½D x 29½H 175 lbs List: \$900



5CLBT7236GY 70<sup>7</sup>/<sub>8</sub>W x 35½D x 29½H 105 lbs List: \$719

66X36 BUFFET

84 lbs List: \$571



5CDLWUGYV2 62¾W X 15¾D X 36H 180 lbs List: \$3,500

66X24 CREDENZA



5CLCS6624GY  $66^{1}/_{8}$ W x  $23^{5}/_{8}$ D x  $29\frac{1}{2}$ H 110 lbs List: \$585

72X24 CREDENZA



5CLCS7224GY 70<sup>7</sup>/<sub>8</sub>W x 23<sup>5</sup>/<sub>8</sub>D x 29½H 110 lbs List: \$628

42X24 RFTURN



5CLRS42GY 413/8W x 235/8 D x 291/2 H 73 lbs List: \$383

48X24 RFTURN



5CLRS48GY 471/4W x 235/8D x 291/2 H 81 lbs List: \$430

42X24 BRIDGE



5CLBDG42GY 41<sup>3</sup>/<sub>8</sub>W x 23<sup>5</sup>/<sub>8</sub> D x 29½ H 58 lbs List: \$311

48X24 BRIDGE



5CLBDG48GY 47¼ W x 235/8 D x 29½ H 65 lbs List: \$329

PEDESTAL BF



5CLBF18GY 151/2W x 22D x 187/8H 51 lbs List \$507

PEDESTAL BBF



5CLBBF22GY 15½W x 22D x 28½H 87 lbs List \$628

PEDESTAL FF



5CLFF22GY 15½W x 22D x 28½H 85 lbs List \$628

LATERAL FILE W/TOP



5CLLFT36GY 35½W x 22D x 29½H 150 lbs List: \$1143

LATERAL FILE NO TOP



5CLLF34GY 343/8W x 22D x 281/2H 141 lbs List \$1069

STORAGE CABINET W/TOP



5CLSC36GY  $34^{3}/_{8}W \times 22D \times 28\frac{1}{2}H$ 98 lbs List \$1131

NO TOP

STORAGE CABINET

5CLSC34GY 34<sup>3</sup>/<sub>8</sub>W x 22D x 28½H 89 lbs List \$1022

66X36 HUTCH



5CLH66GY 66<sup>1</sup>/<sub>8</sub>W x 14<sup>3</sup>/<sub>4</sub>D x 36H 144 lbs List: \$867

72X36 HUTCH



5CLH72GY 7034W x 1434D x 36H 154 lbs List: \$950 \* Black Tack Board included.

2 SHELF BOOKCASE



5CLBK29GY 31½W x 13¾D x 29½H 68 lbs List: \$388

3 SHELF BOOKCASE



5CLBK48GY 31/2W x 133/4D x 471/4H 98lbs List: \$544

**5 SHELF BOOKCASE** 



5CLBK66GY 31½W x 13¾D x 65¼H 132 lbs List: \$729

**CENTER DRAWER** 



5CLCD22GY 211/2W x 211/4D x 2H 13 lbs List: \$166

\* Black Tack Board included.

5CDLTO72GY

70%W x 35½ D x 29½H

125 lbs

List \$1554

72X36 BOAT SHAPED



List: \$2000

5CDLTO96GY 94½W x 43¼D x 29½H 209 lbs

120X48 BOAT SHAPED



5CDLTO120GY 120W x 471/4D x 291/2H 209 lbs List: \$2500

144X48 BOAT SHAPED



5CDLTO144GY 141¾W x 47¼D x 29½H 196 lbs List: \$3000

48X48 EXT. LEAF



5CDLTX48GY 48W x 471/4D x 291/2H 154 lbs List: \$1000

**36 ROUND TABLE** 



5CLTR36GY 353/8W x 291/2H 64 lbs List: \$585

**42 ROUND TABLE** 



5CLTR42GY 413/8W x 291/2H 79 lbs List: \$620

# **Deluxe Options**

# SKYLINE Executive Casegoods Series

48 CURVED BRIDGE





72X30 SHELL

72X36 BOW



72X42 BOW

42 CURVED BRIDGE



5CDLBDG48GY 471/4W x 193/4D x 291/2H 59 lbs List: \$345

5CDLDS6630GY 661/8W x 291/2D x 291/2H 145 lbs

5CDLDS723OGY 7034W x 291/2D x 291/2H 158 lbs List: \$925



5CDLBF7236GY 5CDLBF7242GY  $70\frac{3}{4}$ W x  $29\frac{3}{4}$  -  $35\frac{1}{2}$ D x  $29\frac{1}{2}$ H  $70\frac{3}{4}$ W x  $35\frac{1}{2}$  -  $41\frac{3}{8}$ D x  $29\frac{1}{2}$ H 150 lbs 175 lbs List: \$1165 List: \$998



5CDLBDG42GY 413/8W x 193/4D x 291/2H 52 lbs List: \$326

66X30 CURVED

List: \$800



5CDL663OLMGY 337/<sub>8</sub>W x 25½ - 27¾H 19 lbs List: \$130

72X36 CURVED



5CDL7236LMGY 383/W x 251/2 - 273/H 21 lbs List: \$150







5CDL6630GM 33<sup>7</sup>/<sub>8</sub>W x 27<sup>3</sup>/<sub>4</sub>H 25 lbs List: \$425



5CDL7236GM 38¾W x 27¾H 29 lbs List: \$475

72X36 SHELL



5CDLDS7236GY 7034W x 291/2D x 40H 155 lbs List: \$1273

42X24 RETURN



5CDLRRS4224GY 7034W x 291/2D x 401/2H 91 lbs List: \$544

LAMINATE TRANSACTION



5CDL7236LTTGY 711/4W X 12-173/4D 64 lbs List \$300

FROSTED GLASS TRANSACTION



5CDL7236GTT 711/4W X 12-173/4D 64 lbs List: \$600

HUTCH



5CDLH72GY 70¾W x 15D x 39¾H 110 lbs List: \$1400

\* Black Tack Board included

WALL MOUNTED **OVFRHFAD** 



LAMINATE DOORS



5CDL72HLDGY 69<sup>1</sup>/<sub>8</sub>W x <sup>3</sup>/<sub>4</sub>D x 13<sup>1</sup>/<sub>4</sub>H 22 lbs List: \$250

GLASS DOORS



5CDL72HGD 691/8W x 34D x 131/4H 26 lbs List: \$700

### SKYLINE DELUXE

If you want a special look and deserve something different, Deluxe is the answer.

Pick your desk, straight front or bow front, and add your recessed modesty panel, choose from matching laminate or frosted glass.

Next, if your new desk is U shaped, pick your bridge Surface, standard straight or Deluxe curved.

Storage, you have choices. Deluxe Hutches are different from the standard hutches. They include pigeon hole storage under the

Here, you can pick your door detail as well, laminate or frosted glass. Round tables, continuing the special style, pick your top size and add the upgraded base.

Reception Desks are customizable as well, pick your top, laminate or frosted glass.

Skyline is the answer, Deluxe is special, just for you!

36 ROUND TABLE TOP

42 ROUND TABLE TOP

48 ROUND TABLE TOP

ROUND TABLE BASE



5CLPB48GY 471/4W x 43/4D x 471/4H 88 lbs List \$1088

POWER MODULE

5CPM12BLK 4 USPower Outlets 2 USB Ports List: \$250



5CDLWMH72GY

7034W x 15D x 1414H

77 lbs

List: \$700



471/4 DIAMETER 46 lbs List: \$646



**5CDLTBGY** 33½W x 33D x 28½H 40 lbs List: \$400



PRESENTATION BOARD

351/4 DIAMETER 29 lbs List: \$485

5CDLTR36GY

5CDLTR42GY 411/4 DIAMETER 37 lbs List: \$565

5CDLTR48GY



### L-SHAPE WITH OVERHEAD - List: \$2954

- 30" x 66" Desk Shell List: \$615
- 24" x 42" Reversible Return List: \$383
- 22" Pedestal FF List: \$628
- 22" Pedestal BBF- List: \$628
- 72" Overhead List: \$700





### RECEPTION DESK WITH RETURN - List: \$3673

- 72" White Frosted Glass Floated TT List: \$600
- 36" x 72" Reception Desk List: \$1273
- 24" x 42" Reception Desk Return List: \$544
- 22" Deluxe Pedestal FF- List: \$628
- 22" Deluxe Pedestal BBF List: \$628

### DELUXE U-SHAPE WITH HUTCH - List: \$5729

- 30" x 72" Deluxe Desk Shell List: \$925
- 48" Deluxe Curved Bridge List: \$345
- 24" x 72" Credenza List: \$628
- 22" Pedestal FF List: \$628
- 22" Pedestal BBF List: \$628
- 72" Hutch Deluxe Body List: \$1400
- 72" Frosted Glass Doors List: \$700
- 72" x 36" Frosted Glass Modesty List: \$475



# LCS Laminate Casegoods Series





# LCS Laminate Casegoods Series



Ergonomic Metal Pulls on Pedestals and Storage



Removable Key Core for Matching Locks and Keys





Matching Center Drawer with Integrated Dividers Available



Adjustable Grommets Included on Desks, Credenzas, Returns and Bridges





Beautiful Cherry Finish with Light and Dark Tones to Match Every Office



Two Breakaway Keys Included with Every Lock Core

48X24



5CLDS4824DC  $47\frac{4}{4}$  W x  $23^{5}$ /<sub>8</sub> D x  $29\frac{1}{2}$  H 88 lbs \$470



5CLDS6O3ODC 59W x 291/2D x 291/2H 116 lbs \$586



5CLDS663ODC 66<sup>1</sup>/<sub>8</sub> W x 29½D x 29½H 124 lbs \$599



72X36

5CLDS7236DC 7034W x 351/2D x 291/2H 150 lbs \$717





5CLBDS7242DC  $70\frac{3}{4}$  W x  $41\frac{3}{8}$  D x  $29\frac{1}{2}$  H 175 lbs \$807



72X36 PENINSULA

5CLPT7236DC 70<sup>7</sup>/<sub>8</sub> W x 35½ D x 29½ H 108 lbs \$712

66X24 CREDENZA



5CLCS6624DC 66<sup>1</sup>/<sub>8</sub> W x 23<sup>5</sup>/<sub>8</sub>D x 29½H 102 lbs \$558

72X24 CREDENZA



5CLCS7224DC  $70^{7}/_{8}\,W\times23^{5}/_{8}\,D\times29\%H\quad 41^{3}/_{8}\,W\times23^{5}/_{8}\,D\times29\%H\quad 47\%\,W\times23^{5}/_{8}\,D\times29\%H\quad 41^{3}/_{8}\,W\times23^{5}/_{8}\,D\times29\%H\quad 47\%\,W\times23^{5}/_{8}\,D\times29\%H$ 112 lbs \$599

42X24 RETURN



5CLRS42DC 69 lbs \$375

48X24 RETURN



5CLRS48DC 78 lbs \$400

42X24 BRIDGE



5CLBDG42DC 62 lbs \$296

48X24 BRIDGE



5CLBDG48DC 78 lbs \$313

**CENTER DRAWER** 



5CLCD22BLK 21/2W x 21/4D x 2H 14 lbs \$159

PEDESTAL BF



5CLBFI8DC  $22W \times 17\frac{3}{4}D \times 18^{7}/_{8}H$ 51 lbs \$461

PEDESTAL BBF



5CLBBF22DC 15½W x 22D x 28½H 84 lbs \$599

PEDESTAL FF



5CLFF22DC 22W x 21<sup>7</sup>/<sub>8</sub>D x 28½H 82 lbs \$599

LATERAL FILE W/TOP



5CLLFT36DC 351/2W x 22D x 291/2H 172 lbs \$1,095

LATERAL FILE NO TOP



5CLLF34DC 34<sup>3</sup>/<sub>8</sub>W x 22D x 28½H 150 lbs \$1,019

STORAGE CABINET W/TOP



5CLSC36DC 351/2W x 22D x 281/2H 124 lbs \$1028

STORAGE CABINET NO TOP



5CLSC34DC 343/8W x 22D x 281/2H 104 lbs \$973

72X36 DESK



5CLRDS7236DC  $70^{7}/_{8}W \times 35\frac{1}{2}D \times 41\frac{1}{2}H$ 189 lbs \$1.155

42X24 RETURN



5CLRRS4224DC 42W x 23<sup>5</sup>/<sub>8</sub>D x 40½H 91 lbs \$518

66X36 HUTCH



5CLH66DC 66<sup>1</sup>/<sub>8</sub>W x 14<sup>3</sup>/<sub>4</sub>D x 36H 145 lbs \$825

\* Black Tack Board included.

72X36 HUTCH

5CLH72DC 70<sup>7</sup>/<sub>8</sub>W x 14<sup>3</sup>/<sub>4</sub>D x 36H 155 lbs \$905

\* Black Tack Board included.

2 SHELF BOOKCASE



5CLBK29DC 31½W x 13¾D x 29½H 78 lbs \$370

3 SHELF BOOKCASE



5CLBK48DC 31/2W x 133/4D x 471/4H 89 lbs \$518





5CLBK66DC 31/2W x 133/4D x 651/2H 161 lbs \$694

36 DIAMETER



5CLTR36DC 353/8W x 291/2H 91 lbs \$550

42 DIAMETER



5CLTR42DC  $41^{3}/_{8}W \times 291/_{2}H$ 106 lbs \$585

6' RACETRACK



5CLTO72DC 70<sup>7</sup>/<sub>8</sub>W x 35½D x 29½ 128 lbs \$699

8' RACETRACK



5CLTO96DC 94½W x 43¼D x 29½H 212 lbs \$1.116

10' RACETRACK



5CLTO120DC 120W x 471/4D x 291/2H 287 lbs \$1,742

PRESENTATION BOARD



5CLPB48DC 471/4W x 43/4D x 471/4H 117 lbs \$1,.036

# LCS Typicals

# LCS Laminate Casegoods Series

### STANDARD L-SHAPE: List: \$2,172

- Desk Shell 66x30 \$599
- 22" Deluxe BBF pedestal \$599
- Reversible Return 42x24 \$375
- 22" Deluxe FF pedestal \$599





### BULLET U-SHAPE: List: \$2,223

- 72x36 Peninsula Desk with Full Modesty \$712
- Bridge 48x24 \$313
- 72x24 Credenza Shell \$599
- 22" Deluxe BBF pedestal \$599

### STRAIGHT FRONT U-SHAPE: List: \$3,732

- Desk Shell 72x36 \$717
- 22" Deluxe BBF pedestal \$599
- Bridge 48x24 \$313
- 72x24 Credenza Shell \$599
- 22" Deluxe FF pedestal \$599
- Hutch- 72x36 \$905







GATEWAY office furniture

Sleek, flexible, durable, and sustainable.

Stretch is designed and built to be reconfigured & Eco-Remanufactured. Open office, private office, conference, and training... ALL IN ONE SYSTEM!



Paper management, storage bins, and fixed or mobile pedestals



Aluminum, frosted acrylic, or fabric privacy screens & modesty panels



- 2 CAT 6 Data Ports
- 3 Power Ports
- 2 Powered USB Ports
- Allows for easy connecting of all your computer devices



Stretch cable trays make cable management a snap.



With 3 simple pieces (2 legs + 1 Stretch Bar), Stretch benching can be expanded to accommodate tops up to 8ft.



- 3 or 4 circuit
- 15 amps per circuit
- Ceiling or base infeed

• BIFMA Approved 800.815.1224 | gatewayofficefurniture.com



# Stretch Typicals



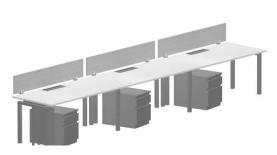
### Collaborative Benching

5 Day Shipping (White TFL)



### Pinwheel | List: \$9244

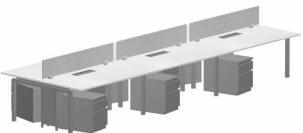
- 24" x 48" x 48" x 24" TFL worksurface
- B/F mobile pedestal
- 14"h x 48" w aluminum screen
- Under worksurface power (3 circuit 5 wire)
- 16" non-powered grommet



### Run of Three | List: \$8259

- 60" x 30" TFL worksurface
- B/F Mobile pedestal
- 14"h x 60"w aluminum spine screen
- Under worksurface power (3 circuit, 5 wire)
- 16" non-powered grommet





- 60" x 30" TFL worksurface
- B/F Mobile pedestal
- 14"h x 60"w aluminum spine screen
- Under worksurface power (3 circuit, 5 wire)
- 16" non-powered grommet



### Pod of Six with Returns | List: \$20154

- 72" x 30" main TFL worksurface
- 42" x 24" return TFL worksurface
- B/F mobile pedestal
- Floor supporting F/F pedestal (Not shown)
- 14"h x 72"w aluminum spine screen
- 14"h x 72"w frosted acrylic wing screen
- Under worksurface power (3 circuit, 5 wire)

• BIFMA Approved





800.815.1224 | gatewayofficefurniture.com

GATEWAY office furniture

# Stretch Typicals



### Collaborative Benching


5 Day Shipping (White TFL)

Available in custom sizes & finishes
Aluminum, Plexiglass, or fabric screen and modesty panels
Fixed or mobile pedestals
Wall bins and organizers



### **L-Shape** | List \$3,501

- 66" x 30" TFL desk, 42" x 24" return
- BBF/FF pedestals
- 14"h x 72" w aluminum screen
- Under worksurface power (3 circuit 5 wire)
- 2" standard grommets



### **U-Shape** | List \$3,966

- 72" x 30" TFL desk, 48" x 24" return
   72" x 24" back
- BBF/FF pedestals
- 14"h x 72" w aluminum screen
- Under worksurface power (3 circuit 5 wire)
- 2" standard grommets



# Stretch Typicals



Conference Tables

5 Day Shipping (White TFL)



### Common Sizes:

- 6' x 3' | List \$3,399
- 8' x 4' | List \$3,572
- 10' x 4' (2 Pieces) | List \$5,140
- 12' x 4' (2 Pieces) | List \$5,870

### Features:


- Integrated cable management
- Integrated power and data ports (available +\$)

### We have custom sizes available! Ask us about it today!



### Cable Floor Box

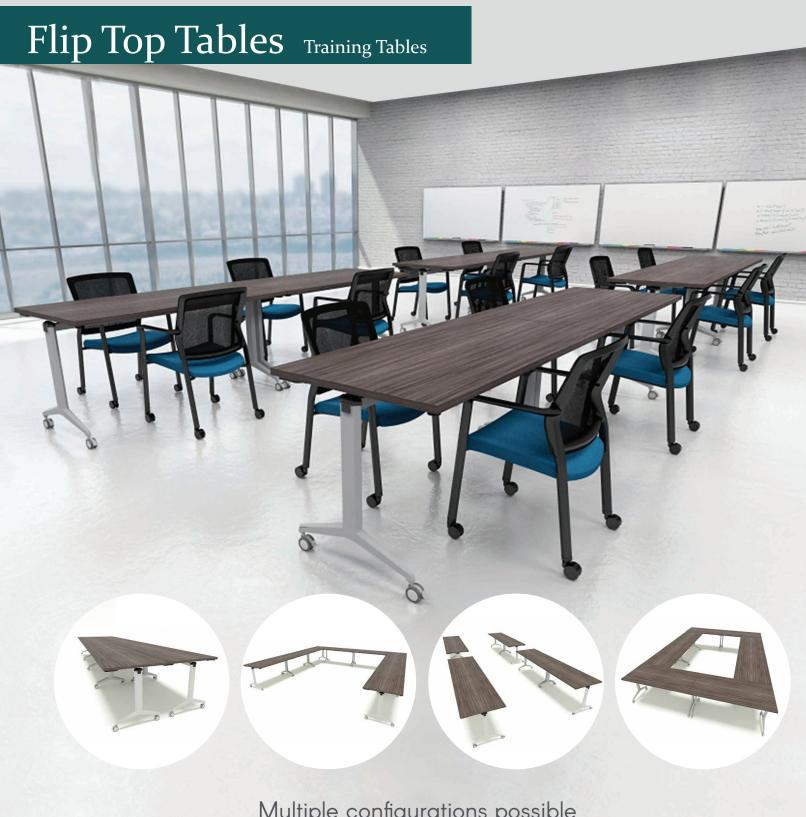
 Manages cabling and connections for power, communications and A/V from building's floor to the work surface.



### Power Pole:

 Manages cabling and connections for power, communications and A/V from building's floor to the ceiling.

BIFMA Approved



Multiple configurations possible



ATEWAYoffice furniture



# Flip Top Tables Training Tables







Nesting Abilities



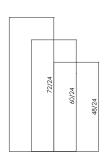
Flip Down For Storage




Ganging Brackets Allow Tables Lock Together Seemlessly

| Products                     | Dimensions                               | Weight | SKU               | List Price |
|------------------------------|--|--------|-------------------|------------|
| Table Flip Top Training Base | 48-72"W x 28 <sup>1/2</sup> "H x 22-30"D | 30 lbs | 5CSD-TT60T7224-SV | \$651*     |

\*Laminate tops sold separately. Available in multiple sizes and color options.





| Dimensions   | SKU | List Price |  |  |  |
|--|-----|------------|--|--|--|
| White Thermally-Fused Laminate (TFL) – 5 Day Quick Ship! |     |            |  |  |  |
| 24" x 48" x 1"   |     | \$833      |  |  |  |
| 24" x 60" x 1"   |     | \$863      |  |  |  |
| 24" x 72" x 1"   |     | \$903      |  |  |  |
| 30" x 60" x 1"   |     | \$913      |  |  |  |
| 30" x 72" x 1"   |     | \$1073     |  |  |  |
| Preferred Pallet Surfaces (HPL)                          |     | •          |  |  |  |
| 24" x 48" x 1"   |     | \$917      |  |  |  |
| 24" x 60" x 1"   |     | \$980      |  |  |  |
| 24" x 72" x 1"   |     | \$1167     |  |  |  |
| 30" x 60" x 1"   |     | \$1058     |  |  |  |
| 30 " x 72 " x 1"   |     | \$1292     |  |  |  |

### **Preferred Pallet Laminates**



















**Paint Finish** 

• BIFMA Approved





- Leg Width 48" 72" (Maximum top width 84")
- Single Motor 200 lb Weight Capacity
- Dual Motor 250 lbs Weight Capacity
- Available in Designer Grey
- Power Grommet (Optional)

- Wire Management Snake Available
- Fabric & Aluminum Screens (Optional)
- BIFMA Approved
- May Be Shipped By A Small Package Carrier





Tops Are NOT Able To Be Shipped By A Small Package Carrier

\*Laminate tops sold separately. Available in multiple sizes and color options.

| Products                                | Dimensions                                     | Weight | SKU          | List Price |
|---|--|--------|--------------|------------|
| Sit & Stand Base Single Motor, Electric | 48-72W x 27-45H                                | 60 lbs | 5CSDSSBESV   | \$1475*    |
| Sit & Stand Base; Dual Motor, Electric  | 48-72W x 27-45H                                | 60 lbs | 5CSDSSBE2SV2 | \$1,764*   |
| Power Beam for Dbl Sit Stand 48"        | 48W x 15H x 11 D                               | 18 lbs | 5CSDDSST48SV | \$467      |
| Power Beam for Dbl Sit Stand 54"        | 54W x 15H x 11D                                | 20 lbs | 5CSDDSST54SV | \$502      |
| Power Beam for Dbl Sit Stand 60"        | 60W x 15H x 11D                                | 22 lbs | 5CSDDSST60SV | \$537      |
| Power Beam for Dbl Sit Stand 72"        | 72W x 15H x 11D                                | 24 lbs | 5CSDDSST72SV | \$585      |
| Power Beam Leg End                      | 15W x 11 <sup>1/4</sup> H x 2 <sup>1/4</sup> D | 6 bs   | 5CSDDSST6OSV | \$130      |
| Power Beam Leg Center                   | 15W x 11 <sup>1/4</sup> H x 7 <sup>1/4</sup> D | 9 lbs  | 5CSDDSST72SV | \$140      |

<sup>\*</sup>Modular power components are specified separately.

# Double Sit/Stand Height Adjustable Desks





GATEWAY office furniture

# Double Sit/Stands Height Adjustable Desks



- 2 Soft Stop/Start Adjustable Memory Presets
- Optional End Panels

- 6 Cable Tray
- **6** Wire Management Snake

### **Features**

- Height Adjustable from 27" 45"
- Base Width Adjustable from 48" 72"
- 250 lbs Weight Capacity
- Dual Motors: 24V, 40W
- Input Voltage: 100-240V

Speed: 7/8" Per Second

- Surface Width from 48" 84"
- Surface Depth from 22" 32"
- Available in Designer Grey
- BIFMA Approved

Tops Are NOT Able To Be Shipped By

A Small Package Carrier



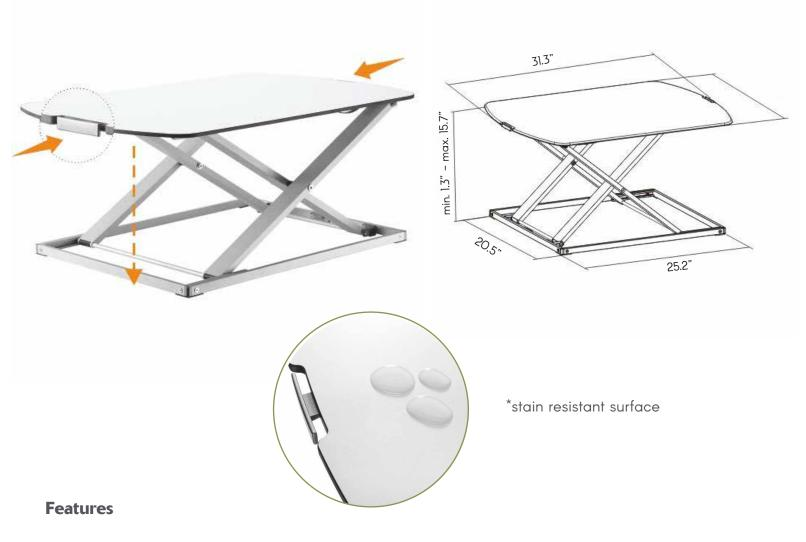


Laminate Tops Sold Separately. Available in Multiple Sizes and Colors

| Products                           | Dimensions                         | Weight  | SKU           | List Price |
|------------------------------------|------------------------------------|---------|---------------|------------|
| Sit & Stand Base; Double, Electric | 48W x 27-45H x 47 <sup>1/4</sup> D | 130 lbs | 5CSDDSSBESV   | \$2,992*   |
| Power Beam for Dbl Sit Stand 48"   | 48W x 15H x 11 D                   | 18 lbs  | 5CSDDSST48SV  | \$467      |
| Power Beam for Dbl Sit Stand 54"   | 54W x 15H x 11D                    | 20 lbs  | 5CSDDSST54SV  | \$502      |
| Power Beam for Dbl Sit Stand 60"   | 60W x 15H x 11D                    | 22 lbs  | 5CSDDSST6OSV  | \$537      |
| Power Beam for Dbl Sit Stand 72"   | 72W x 15H x 11D                    | 24 lbs  | 5CSDDSST72SV  | \$585      |
| Double Sit Stand Connector         |                                    | 21 lbs  | 5CSDDSSCT60SV | \$31       |

# The Rise Height Adjustable Desks GATEWAY office furniture


# The Rise Height Adjustable Desks



- Stepless Height Settings: for your free height adjustment
- · Compact board offers increased protection against liquids and chemical damage
- · Aluminum Construction: provides a sleek, lighter, and elegant look
- Non-Skid Rubber Pads: protect work surface from scratches or scuffs
- May Be Shipped By A Small Package Carrier



FedEx.



| Products                          | SKU#    | List Price |
|-----------------------------------|---------|------------|
| The Rise, Sit Stand Desktop Riser | 5CHADSV | \$784      |

| Dimensions             | Brode (Task)               |  |
|------------------------|----------------------------|--|
| Total Dimensions       | 31.3" x 22" x 1.3" - 15.7" |  |
| Worksurface Size (LxW) | 31.3" x 22"                |  |
| Height Range           | 1.3 " – 15.7 "             |  |
| Tabletop Thickness     | .31"                       |  |
| Height Adjustment      | Manual                     |  |
| Weight                 | 22 lbs                     |  |

# The Brode Seating







# The Brode Seating



### **Features**

- 3 Position Lock Synchro Tilt Mechanism
- Adjustable Armrests
- Sliding Seat Pan
- Pneumatic Height Adjustment
- BIFMA Approved
- Made Of 97% Recycled Materials





\*Stool Kit includes Foot Ring, Glides and Stool Height Cylinder







\*Seat available in a variety of colors (\$158 upcharge) **Standard Fabric Upcharge** 



Tangerine TNTang19











Cherry Aqua Sage Graphite TNCherryO2 TNAquaO8 TNSageO9 TNGraphO4

| Dimensions        | Brode (Task)            | Brode (Stool)    |
|-------------------|-------------------------|------------------|
| Total Depth       | 22"                     | 22"              |
| Total Height      | 35 <sup>1/2</sup> – 39" | 41 1/2 - 51 1/2" |
| Total Width       | 27"                     | 27"              |
| Seat Width        | 19 1/2"                 | 19 1/2"          |
| Seat Depth        | 17–19"                  | 17–19"           |
| Chair Back Width  | 19 1/2"                 | 19 1/2"          |
| Chair Back Height | 18 3/4"                 | 18 3/4"          |
| Weight            | 40 lbs                  | 46 lbs           |

# The High Back Brode Seating





# The High Back Brode Seating







\* Stool Kit Pictured

### **Features**

- 3 Position Lock Synchro Tilt Mechanism
- Adjustable Armrests
- Sliding Seat Pan

- Pneumatic Height Adjustment
- BIFMA Approved
- Made Of 97% Recycled Materials
- May Be Shipped By A Small Package Carrier







| Products             | SKU#         | List Price |
|----------------------|--------------|------------|
| Brode High Back Task | 5CS712HBBK   | \$710      |
| Stool Kit*           | 5CS7O2SKIT   | \$232      |
| Fabric Upcharge      | CHAIRCUSHION | \$158      |

\*Stool Kit includes Foot Ring, Glides and Stool Height Cylinder

\*Seat available in a variety of colors (\$158 upcharge)

### Standard Fabric Upcharge











Tangerine Cherry Aqua Sage Craphite TNTangl9 TNCherry02 TNAqua08 TNSage09 TNCraph04

| Dimensions        | Brode (Task) | Brode (Stool) |
|-------------------|--------------|---------------|
| Total Depth       | 22-25"       | 22-25"        |
| Total Height      | 40-43"       | 46-56"        |
| Total Width       | 26 1/2"      | 26 1/2"       |
| Seat Width        | 19 1/2"      | 19 1/2"       |
| Seat Depth        | 16–19"       | 16–19"        |
| Chair Back Width  | 19 1/2"      | 19 1/2"       |
| Chair Back Height | 22 1/2 "     | 22 1/2 "      |
| Weight            | 40 lbs       | 46 lbs        |

# The Vito Seating





GATEWAY office furniture

### The Vito Seating









#### **Features**

- 4D Arms
- 4 Position Height Adjustable Back
- Active Lumbar Support
- Sliding Seat Pan
- 3 Position Lock Synchro Tilt Mechanism
- Aluminum Base
- Available With Or Without Headrest
- BIFMA Approved
- May Be Shipped By A Small Package Carrier

| Products         | SKU#       | List Price |
|------------------|------------|------------|
| Vito Mesh, Black | 5CS402BK   | \$1,379    |
| Headrest, Black  | 5CSHJMBK   | \$79       |
| Coat Hanger      | 5CSVMCH    | \$35       |
| Stool Kit*       | 5CS7O2SKIT | \$232      |

<sup>\*</sup>Stool Kit includes Foot Ring, Glides and Stool Height Cylinder







| Dimensions        | Vito          | Vito W/ Headrest | Vito W/ Stool Kit & Headrest |
|-------------------|---------------|------------------|------------------------------|
| Total Depth       | 26"           | 26"              | 26"                          |
| Total Height      | 43" – 47"     | 53" - 57"        | 73" – 76"                    |
| Total Width       | 28 1/2"       | 28 1/2"          | 28 1/2"                      |
| Seat Width        | 20 1/2"       | 20 1/2"          | 20 1/2"                      |
| Seat Height       | 19 1/2" – 23" | 19 1/2" – 23"    | 19 1/2" – 23"                |
| Chair Back Width  | 19 3/4"       | 19 3/4"          | 19 3/4"                      |
| Chair Back Height | 22 1/2"       | 22 1/2 "         | 22 1/2"                      |
| Weight            | 47 lbs        | 48 lbs           | 53 lbs                       |

### The Vito Jr. Task Seating











\*Vito available with headrest

#### **Features**

- 2D Arms
- 4 Position Height Adjustable Back
- Sliding Seat Pan
- 3 Position Lock Synchro Tilt Mechanism
- Nylon Base
- · Available With Or Without Headrest
- BIFMA Approved
- May Be Shipped By A Small Package Carrier





**Back** Seat Black Fabric Black Mesh Black Nylon

\*Seat available in a variety of colors (\$158 upcharge)

#### **Standard Fabric Upcharge**














**Base** 

SKU# List Price Products Vito Junior, Black 5CS503BK \$837 Headrest, Black 5CSHJMBK \$79 Stool Kit\* 5CS702SKIT \$232 Fabric Upcharge CHAIRCUSHION \$158

\*Stool Kit includes Foot Ring, Glides and Stool Height Cylinder

| Dimensions        | Vito Jr.          | Vito Jr. W/ Headrest | Vito Jr. W/ Headrest & Stool Kit          |
|-------------------|-------------------|----------------------|---|
| Total Depth       | 24"-26"           | 24"-26"              | 24"-26"                                   |
| Total Height      | 37 1/2"-41"       |                      | 63" – 70"                                 |
| Total Width       | 26 1/4"           | 26 1/4"              | 26 1/4"                                   |
| Seat Width        | 19 1/2"           | 19 1/2"              | 19 1/2"                                   |
| Seat Height       | 17 1/4" – 21 1/4" | 17 1/4" – 21 1/4"    | 17 1/4" – 21 1/4"                         |
| Chair Back Width  | 19 1/2"           | 19 1/2"              | 19 1/2"                                   |
| Chair Back Height | 21 1/2" - 23 1/2" | 26 1/2" - 28 1/2"    | 36 <sup>1/2</sup> " – 38 <sup>1/2</sup> " |
| Weight            | 57 lbs            | 57 lbs               | 63 lbs                                    |

### The Vito Jr. Platinum Task Seating





GATEWAY office furniture



#### **Features**

- 2D Arms
- 4 Position Height Adjustable Back
- Sliding Seat Pan
- 3 Position Lock Synchro Tilt Mechanism
- · Polished Aluminum Base

Products

- Available With Or Without Headrest
- BIFMA Approved
- · May Be Shipped By A Small Package Carrier





\$995

\$79

\$158

\*Seat available in a variety of colors (\$158 upcharge)













Tangerine Cherry Aqua Sage Graphite TNTangl9 TNCherryO2 TNAquaO8 TNSageO9 TNGraphO4



| Dimensions        | Vito Jr. Platinum | Vito Jr. Platinum W/ Headrest |
|-------------------|-------------------|-------------------------------|
| Total Depth       | 24-26"            | 24-26"                        |
| Total Height      | 37 1/2" - 42"     | 42 1/2" - 47"                 |
| Total Width       | 24 3/4"-28 3/4"   | 24 3/4"-28 3/4"               |
| Seat Width        | 19 1/2"           | 19 1/2"                       |
| Seat Height       | 19" – 23 1/2"     | 19" - 23 1/2"                 |
| Chair Back Width  | 19 1/2"           | 19 1/2"                       |
| Chair Back Height | 21 1/2" - 23 1/2" | 21 1/2" – 23 1/2"             |
| Weight            | 57 lbs            | 57 lbs                        |

SKU#



# The Vegan Vito Task Seating





### The Vegan Vito Task Seating









\$1,690

\$1,690

\$1,690

#### **Features**

- 4D Arms
- 4 Position Height Adjustable Back
- Active Lumbar Support
- Sliding Seat Pan
- 3 Position Lock Synchro Tilt Mechanism
- Aluminum Base
- Available With Headrest
- BIFMA Approved
- May Be Shipped By A Small Package Carrier





| Back          |  |  |
|---------------|--|--|
|               |  |  |
| Vegan Leather |  |  |

| Seat        |  |  |
|-------------|--|--|
|             |  |  |
| Vegan Leath |  |  |



| Base |  |  |
|------|--|--|
|      |  |  |

| Dimensions        | Vegan Vito with Headrest  |
|-------------------|---------------------------|
| Total Depth       | 24" - 26"                 |
| Total Height      | 46" - 54"                 |
| Total Width       | 25 <sup>1/2</sup> " – 27" |
| Seat Width        | 20 1/2"                   |
| Seat Height       | 19 1/2 " – 23"            |
| Chair Back Width  | 19 <sup>3/4</sup> "       |
| Chair Back Height | 22 1/2 "                  |
| Weight            | 48 lbs                    |
| Weight Capacity   | 48 lbs                    |

SKU#

5CS403CHO

5CS403GUN

5CS403MID

Products

Vegan Vito - Chocolate

Vegan Vito - Gunmetal

Vegan Vito - Midnight

# The Roxy Conference Seating





GATEWAY office furniture

# The Roxy Conference Seating



#### **Features**

- Pneumatic Height Adjustable
- Fixed Loop Arms
- Knee Tilt Synchronous Mechanism
- Tilt Tension Adjustment
- 2 Position Tilt Lock
- 5 Spoke Aluminum Base
- May Be Shipped By A Small Package Carrier

| Products          | SKU#      | List Price |
|-------------------|-----------|------------|
| Roxy Mesh White   | 5CS800WM  | \$899      |
| Roxy Mesh Black   | 5CS800BM  | \$899      |
| Roxy White Vinyl  | 5CS800WV  | \$899      |
| Roxy Black Vinyl  | 5CS800BV  | \$899      |
| Roxy Coffee Vinyl | 5C\$800CV | \$899      |





| Back         | Seat         | Base   |
|--------------|--------------|--------|
|              |              |        |
| Vinyl & Mesh | Vinyl & Mesh | Chrome |

| Dimensions        | Roxy Vinyl                |
|-------------------|---------------------------|
| Total Depth       | 20 1/2"                   |
| Total Height      | 34" – 36 <sup>1/2</sup> " |
| Total Width       | 22"                       |
| Seat Width        | 19"                       |
| Seat Height       | 17 1/2" – 20"             |
| Chair Back Width  | 18"                       |
| Chair Back Height | 17"                       |
| Weight            | 32 lbs                    |



### The Nelly Side Seating



#### **Features**

- Stacks Four High For Easier Storage
- Black Frame, Mesh Back And Cushion Seat
- BIFMA Approved

- Made Of 97% Recycled Materials
- May Be Shipped By A Small Package Carrier








\*Seat available in a variety of colors (\$158 upcharge) Standard Fabric Upcharge











| Products                      | SKU#         | List Price |
|-------------------------------|--------------|------------|
| Nelly II Side Chair with Arms | 5CSNELABKV2  | \$437      |
| Nelly II Side Chair Armless   | 5CSNELNABKV2 | \$410      |
| Nelly II Caster Kit           | 5CSNELCKIT   | \$50       |
| Fabric Upcharge               | CHAIRCUSHION | \$158      |

| Dimensions        | Nelly II (Task) | Nelly II (W/ Arms) |
|-------------------|-----------------|--------------------|
| Total Depth       | 22"             | 22"                |
| Total Height      | 32 1/2"         | 32 1/2"            |
| Total Width       | 19 1/2"         | 23"                |
| Seat Width        | 19 1/2"         | 19 1/2"            |
| Seat Height       | 18"             | 18"                |
| Chair Back Width  | 18 1/2"         | 18 1/2"            |
| Chair Back Height | 16 1/2"         | 16 1/2"            |
| Weight            | 19 lbs          | 19 lbs             |



#### **Occasional Tables Coming Soon!**

Ask your Sales Associate for more information.

### $The \ Bland for d \ {\it Reception \ Line}$



- Wooden Frame
- Modern Lines
- Soft & Sophisticated



American Cherry Wood





Black Vegan Leather

| Products                     | Dimensions            | SKU#          | List Price |
|------------------------------|-----------------------|---------------|------------|
| Blandford Club Chair         | 35W x 30H x 30D       | 5CSBLANDCBKV2 | \$1195     |
| Blandford Loveseat           | 55W x 30H x 30D       | 5CSBLANDLBKV2 | \$1721     |
| Blandford Sofa               | 75W x 30H x 30D       | 5CSBLANDSBKV2 | \$2258     |
| Coffee Table Top Dark Cherry | 24W x 1H x 42D        | 5CLCTDC       | \$400      |
| Coffee Table Top Gray        | 24W x 1H x 42D        | 5CLCTGY       | \$400      |
| Coffee Table Top White       | 24W x 1H x 42D        | 5CLCTWH       | \$400      |
| End Table Top White          | 19 ¾W x 1H x 19 ¾D    | 5CLETWH       | \$350      |
| End Table Top Gray           | 19 ¾W x 1H x 19 ¾D    | 5CLETGY       | \$350      |
| End Table Top Dark Cherry    | 19 ¾W x 1H x 19 ¾D    | 5CLETDC       | \$350      |
| Base, Coffee Table, Black    | 19 ½W x 14 ¾H x 19 ½D | 5CTBCBLK      | \$450      |
| Base, Coffee Table, White    | 19 ½W x 14 ¾H x 19 ½D | 5CTBCWH       | \$450      |
| Base, End Table, Black       | 17W x 15H x 17D       | 5CTBEBLK      | \$400      |
| Base, End Table, White       | 17W x 15H x 17D       | 5CTBEWH       | \$400      |





# The Swifty Cafe Seating









#### Features 5

- Stacks 32 Chairs Tall
- BIFMA Approved
- Made Of 97% Recyclable Materials
- Available In Stool Height
- Integrated Ganging Brackets

| Seat                                 | Back | Base   |
|--------------------------------------|------|--------|
|                                      |      |        |
| Vegan Leather<br>or<br>Polypropylene | PVC  | Chrome |

| Products                       | SKU#       | List Price |
|--------------------------------|------------|------------|
| Swifty Padded Sled/Stack Chair | 5SWIFBK    | \$266      |
| Swifty Padded Stool            | 5SWIFSTBK  | \$391      |
| Swifty Stack Chair, Poly Seat  | 5SWIFPBK   | \$266      |
| Swifty Stool, Poly Seat        | 5SWIFPSTBK | \$391      |
| Swifty Sled Dolly              | 5SWIFCDOL  | \$300      |
| Swifty Stool Dolly             | 5SWIFSDOL  | \$300      |

| Dimensions        | Swifty (Stool)      | Swifty (Sled)       |
|-------------------|---------------------|---------------------|
| Total Depth       | 22 1/2"             | 21 1/2"             |
| Total Height      | 44 1/2"             | 30"                 |
| Total Width       | 21 1/2"             | 20 1/4"             |
| Seat Width        | 17 1/2"             | 17 1/2"             |
| Seat Depth        | 16 <sup>1/2</sup> " | 16 <sup>1/2</sup> " |
| Chair Back Width  | 19"                 | 19"                 |
| Chair Back Height | 14 "                | 14"                 |
| Weight            | 15 lbs              | 10 lbs              |
| Dolly Weight      | 17 lbs              | 15 lbs              |



Detachable VESA panel makes installation easier



Vertical Adjustment

Gas Spring Assisted

Create a clean, sleek look by concealing cables from sight



Built-in spring tension gauge adjusts for various arm weight loads



Added slots for holding tools in case of possible maintenance in future

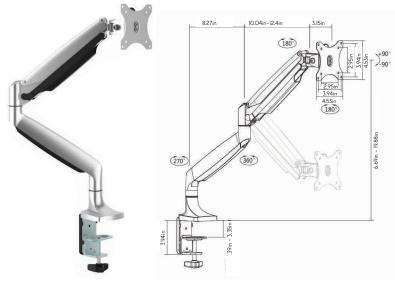


Both grommet and desk

clamp mounting available

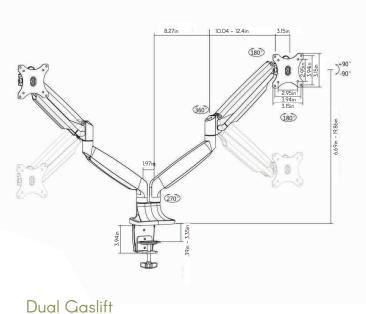
GATEWAY office furniture

### Gaslift Monitor Arms



Single Gaslift







Screen Size 13"-32"



Tilt Range +90°~-90°



Swivel Range +90°~-90°



Screen Rotation 180°



**VESA** Compatible 75x75 100x100



**Curved Monitor** 



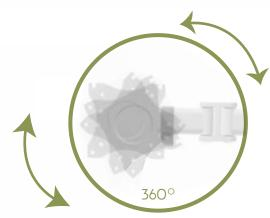
Cable Management

| Products       | SKU#       | Weight | List Price |
|----------------|------------|--------|------------|
| Single Gaslift | 5TAM0701SV | 10 lbs | \$333      |
| Dual Gaslift   | 5TAM0702SV | 15 lbs | \$543      |

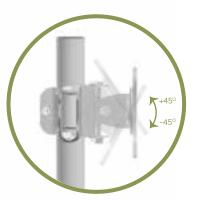


Swivel monitors right and left for maximum viewing flexibility





Portrait and landscape orientation



Freely adjusting height for an optimal ergonomic position



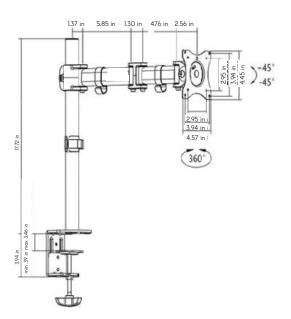
Freely adjusting height for an optimal ergonomic position

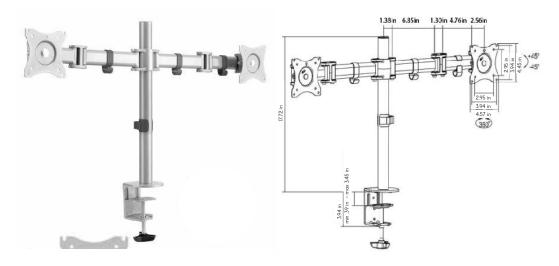


GATEWAY office furniture

### Manual Lift Monitor Arms









Screen Size 13"-27"



Weight Capacity 8kg/17.6lbs



VESA Compatible 75x75 100x100



Tilt Range +45° ~ -45°



Swivel Range 180°



Screen Level 360°



| Products                        | SKU#       | Weight | List Price |
|---------------------------------|------------|--------|------------|
| Single Simple Height Adjustment | 5TAM0601SV | 10 lbs | \$185      |
| Dual Simple Height Adjustment   | 5TAM0602SV | 12 lbs | \$229      |





#### **Features**

- Structural Stacker
- Easily Integrated Onto Existing Avenir Panels
- Aluminum Extruded Frame
- Tempered Glass
- Available With Glass, Marker Board Or Fabric Insert
- May Be Shipped By A Small Package Carrier





#### **In-Stock Paint Finish**



Designer Grey \*Additional Paint Colors Available (\$185 Upcharge)

**Fabric** 




(\$64 upcharge)

#### **Marker Board**



(\$185 upcharge)

| Dimensions             | SKU         | Weight | List Price |
|------------------------|-------------|--------|------------|
| 11 x 24 (42H to 53H)   | 5CGS1124DG  | 9 lbs  | \$440      |
| 11 x 30 (42H to 53H)   | 5CGS1130DG  | 10 lbs | \$485      |
| 11 x 36 (42H to 53H)   | 5CGS1136DG  | 12 lbs | \$530      |
| 11 x 42 (42H to 53H)   | 5CGS1142DG  | 13 lbs | \$573      |
| 11 x 48 (42H to 53H)   | 5CGS1148DG  | 15 lbs | \$617      |
| 12 x 24 (53H to 65H)   | 5CGS1224DG  | 10 lbs | \$458      |
| 12 x 30 (53H to 65H)   | 5CGS1230DG  | 11 lbs | \$502      |
| 12 x 36 (53H to 65H)   | 5CGS1236DG  | 12 lbs | \$550      |
| 12 x 42 (53H to 65H)   | 5CGS1242DG  | 14 lbs | \$594      |
| 12 x 48 (53H to 65H)   | 5CGS1248DG  | 16 lbs | \$638      |
| Paint Finish Upcharge  | PAINTSTACK  |        | \$185      |
| Fabric Upcharge        | FABSTACK    |        | \$64       |
| Frosted Glass Upcharge | FROSTSTACK  |        | \$64       |
| Marker Board Upcharge  | MARKERSTACK |        | \$185      |



### Universal Accessories



| Products                                | Dimensions   | Weight | SKU                | List Price |
|---|--|--------|--------------------|------------|
| Single Cube Designer White              | 2 <sup>7/8</sup> W x 3 3 <sup>/16</sup> D x 3 <sup>3/4</sup> H | 1 lbs  | 5CSDASCWH          | \$26       |
| Double Cube Designer White              | 5 <sup>5/8</sup> W x 3 <sup>3/16</sup> D x 3 <sup>3/4</sup> H  | 2 lbs  | 5CSDADCWH          | \$36       |
| Horizontal Paper Tray Designer White    | 12 <sup>1/4</sup> W x 9 <sup>1/4</sup> D x 2 <sup>1/2</sup> H  | 2 lbs  | 5CSDASHTWH         | \$31       |
| Vertical Paper Tray Designer White      | 3 <sup>5/8</sup> W x 9 <sup>1/4</sup> D x 2 <sup>1/2</sup> H   | 3 lbs  | 5CSDASVTWH         | \$38       |
| Dual Vertical Paper Tray Designer White | 7 <sup>1/4</sup> W x 9 <sup>1/4</sup> D x 9 <sup>3/16</sup> H  | 3 lbs  | 5CSDADVTWH         | \$65       |
| Wire Management Snake, Black            | 12 <sup>1/4</sup> W x 9 <sup>1/4</sup> D x 2 <sup>1/2</sup> H  | 10 lbs | 5CSDWMSBK          | \$105      |
| Non-Powered 16"Grommet                  | 3 <sup>5/8</sup> W x 9 <sup>1/4</sup> D x 2 <sup>1/2</sup> H   | 12 lbs | 5CSDG16SL          | \$146      |
| Grommet 9" Power                        | 12 <sup>1/4</sup> W x 9 <sup>1/4</sup> D x 2 <sup>1/2</sup> H  | 10 lbs | 5CSDG9RP2D62SL     | \$321      |
| Grommet 16" Power                       | 3 <sup>5/8</sup> W x 9 <sup>1/4</sup> D x 2 <sup>1/2</sup> H   | 15 lbs | 5CSDG16RP3D62UP2SL | \$441      |
| Waste Basket Designer Gray              | 12 <sup>1/4</sup> W x 9 <sup>1/4</sup> D x 2 <sup>1/2</sup> H  | 15 lbs | 5CSDAWBSV          | \$98       |
| 2" Black Grommet                        | 2 <sup>3/8</sup> W x <sup>3/4</sup> H                          | 1 lbs  | 4GROM2BK           | \$11       |
| 2" White Grommet                        | 2 <sup>3/8</sup> W x <sup>3/4</sup> H                          | 1 lbs  | 4GROM2WH           | \$11       |
| Task Lights                             | 24W x 3D x 2H  | 2 lbs  | TASKL              | \$204      |
| Ganging Brackets                        | 6 <sup>1/2</sup> W x 2D x <sup>1/2</sup> H                     | 1 lbs  | 5CSDGBIBK          | \$42       |
| 2 PWR & 2 USB Data Port Clip            | 6 <sup>14</sup> W x 2 <sup>14</sup> D x 6 <sup>14</sup> H      | 4 lbs  | 5CDPWR2WH          | \$316      |
| 3 PWR & 2 USB Data Port Clip            | 8 <sup>½</sup> W x 2 <sup>3/8</sup> D x 6 <sup>½</sup> H       | 4 lbs  | 5CDPWR3WH          | \$351      |

#### Standard Fabrics

For Stretch Benching, Single & Double Sit/Stands, Modesty Screens and Pedestal Cushions All fabric is 66" wide and directional.



For Gateway's new line of seating:



### High Pressured Laminates

For Stretch Benching, Single & Double Sit/Stands, Flip Top Training Tables, Swifty Cafe



#### Paint Options

Grey - 1500-60

DG & DW – Standard on Pedestal Storage

Organic Cotton - 7945-38

DG – Standard on all Fixed & Adjustable Height Bases



Pinball - 4937-38

Designer White - (DW)



Raw Cotton - 4947-38

Designer Grey - (DG)

Other finishes are available for certain products.

Natural Tigris - 4669-60

Contact your Market Manager for more details.

#### Worksurface Edge Color

Edge trim colors have been selected to match/compliment the laminate and/or paint Gateway Finish Program

| PVC / T-Mold    | Laminate(s)                                   | PVC / T-Mold     | Laminate(s)                                   |
|-----------------|---|------------------|---|
| Antique White   | Neutral Glace, Natural Tigris, Almond Leather | Grey 1500        | Grey 1500, Raw Cotton, Pearl Soapstone        |
| Biltmore Cherry | Biltmore Cherry                               | Haze             | Neutral Glace, Natural Tigris, Almond Leather |
| Black           | various                                       | Kensington Maple | Kensington Maple                              |
| Cafelle         | Cafelle                                       | Organic Cotton   | Organic Cotton, Pinball, Raw Cotton           |
| Designer White  | Designer White                                | Skyline Walnut   | Skyline Walnut                                |
| Empire Mahogany | Empire Mahogany                               | Tuscan Walnut    | Tuscan Walnut                                 |
| Fashion Grey    | various                                       | Uptown Walnut    | Uptown Walnut                                 |
| Graphite        | various                                       | Wild Cherry      | Wild Cherry                                   |



# Let's Connect!